

# Revista Academia 2023 y Virtualidad Vol. 16(2)

julio - diciembre = e - ISSN 2011-0731 = pp. 81-102

DOI: https://doi.org/10.18359/ravi.6637



# The Effect of the Educational Game, Reading-Writing-Game, and Reading-Writing-Application Methods on Students' Social Skills, Attitudes Towards Science Courses, and School\*

Fmre Yildiza

**Abstract:** Research in the literature predominantly focuses on the academic development of students. However, the affective characteristics of students and their ability to work in different ways impact their learning. Therefore, it is crucial to examine the effects of various teaching methods on the development of affective factors. This study aims to investigate the impact of educational game (EG), reading-writing-games (RWG), and reading-writing-application (RWA) methods on students' attitudes towards science lesson, social skills, and attitudes towards school. A quasi-experimental design with pretest-posttest comparison groups was employed. The research involved 163 5th-grade students from middle school. Data collection utilized science course attitude scale, social skills scale, and attitude scale towards school. Dependent groups t-test and one-way ANOVA were employed for the analysis. The results indicated that EG, RWG, and RWA methods are statistically significant enhancing students' social skills, attitudes towards science courses, and attitudes towards school. EG, RWG, and RWA methods can be applied to improve the social skills and attitudes of students with low social skills and negative attitudes towards the course or school.

**Keywords:** Cooperative Learning; Educational Game; Social Skill; Attitude toward Course; Attitude toward School

Available online: 26/12/2023

- Research Article
  - A part of this research was presented as an oral paper at the 7th Eurasian International Educational Research Congress.
- a Ph. D., Atatürk University Kazım Karabekir Faculty of Education Department of Science Education, Erzurum, Turkey. Associate Professor. E-mail: emre.yildiz@atauni.edu.tr orcip: https://orcid.org/0000-0001-6396-9183

**How to cite:** Yıldız, E. (2023). The Effect of the Educational Game, Reading-Writing-Game and Reading-Writing-Application Methods on Students' Social Skills, Attitudes Towards Science Course and School. *Academia y Virtualidad, 16*(2), 81–102. https://doi.org/10.18359/ravi.6637

# El efecto del juego educativo, los métodos de lectura-escritura-juego y lectura-escritura-aplicación en las habilidades sociales de los estudiantes, actitudes hacia los cursos de ciencias y la escuela

Resumen: La investigación en la literatura se centra predominantemente en el desarrollo académico de los estudiantes. Sin embargo, las características afectivas de los estudiantes y su capacidad para trabajar de diferentes maneras afectan su aprendizaje. Por lo tanto, es crucial examinar los efectos de varios métodos de enseñanza en el desarrollo de factores afectivos. Este estudio tiene como objetivo investigar el impacto del juego educativo (JE), los juegos de lectura-escritura (JLE) y el método de lectura-escritura-aplicación (LEA) en las actitudes de los estudiantes hacia la lección de ciencias, las habilidades sociales y las actitudes hacia la escuela. Se empleó un diseño cuasiexperimental con grupos de comparación preprueba-postprueba. La investigación incluyó a 163 estudiantes de quinto grado de una escuela intermedia. La recopilación de datos utilizó una escala de actitud hacia el curso de ciencias, una escala de habilidades sociales y una escala de actitud hacia la escuela. Se emplearon la prueba t de grupos dependientes y un análisis de varianza unidireccional (ANOVA) para el análisis. Los resultados indicaron que los métodos JE, JLE y LEA son estadísticamente significativos para mejorar las habilidades sociales de los estudiantes, las actitudes hacia los cursos de ciencias y las actitudes hacia la escuela. Los métodos JE, JLE y LEA pueden aplicarse para mejorar las habilidades sociales y las actitudes de los estudiantes con habilidades sociales bajas y actitudes negativas hacia el curso o la escuela.

**Palabras clave:** aprendizaje cooperativo; juego educativo; habilidad social; actitud hacia el curso; actitud hacia la escuela

# O Efeito do Jogo Educacional, os métodos de leitura-escrita-jogo e leitura-escrita-aplicação nas habilidades sociais dos estudantes, atitudes em relação às disciplinas de ciências e à escola

Resumo: A pesquisa na literatura se concentra predominantemente no desenvolvimento acadêmico dos estudantes. No entanto, as características afetivas dos estudantes e sua capacidade de trabalhar de diferentes maneiras afetam sua aprendizagem. Portanto, é crucial examinar os efeitos de vários métodos de ensino no desenvolvimento de fatores afetivos. Este estudo tem como objetivo investigar o impacto do jogo educacional (JE), dos jogos de leitura-escrita (JLE) e do método de leitura-escrita-aplicação (LEA) nas atitudes dos estudantes em relação à aula de ciências, nas habilidades sociais e nas atitudes em relação à escola. Foi utilizado um design quase experimental com grupos de comparação pré-teste e pós-teste. A pesquisa incluiu 163 alunos do quinto ano de uma escola intermediária. A coleta de dados utilizou uma escala de atitude em relação à disciplina de ciências, uma escala de habilidades sociais e uma escala de atitude em relação à escola. Foram empregados o teste t de grupos dependentes e uma análise de variância unidirecional (ANOVA) para a análise. Os resultados indicaram que os métodos JE, JLE e LEA são estatisticamente significativos para melhorar as habilidades sociais dos estudantes, as atitudes em relação à disciplinas de ciências e as atitudes em relação à escola. Os métodos JE, JLE e LEA podem ser aplicados para melhorar as habilidades sociais e as atitudes dos alunos com habilidades sociais mais baixas e atitudes negativas em relação à disciplina ou à escola.

**Palavras chave:** aprendizagem cooperativa; jogo educacional; habilidade social; atitude em relação à disciplina; atitude em relação à escola

### Introduction

Not all subjects in the curriculum capture the attention of students at the same level, and students do not approach each subject with an equal desire to learn. Particularly, the abstract and complex nature of subjects within the scope of the secondary school-level science courses makes understanding and challenging. This difficulty further diminishes the interests and desires of students who struggle with learning. Consequently, students tend to develop a negative attitude towards the course, teacher, and school (Karamustafaoğlu & Kaya, 2013; Kaya & Elgün, 2015). A negative attitude towards school and course can also adversely impact the learning process.

Problematic situations encountered by students during learning lead to false learning. Learning occurs through the connections students establish between new knowledge and existing knowledge (Hewson & Hewson, 1984), and problems experienced hinder the establishment of these connections in a healthy manner. When examining existing literature, it is evident that cognitive development is often emphasized, while affective development takes a back seat (Tuan, et al., 2005). Affective factors influencing mental processes in making sense of information should be considered as students learn concepts to ensure a robust healthy learning. Educators must employ diverse methods and techniques to foster the affective development of students (Ding, et al., 2007; Hazne & Berger 2007; Honey, 2009).

This approach not only facilitates lasting and meaningful learning but also supports the well-rounded development of students. One such method is educational games (EG), which, when well designed, imparts significant knowledge and skills through natural experiences. Another effective approach is the cooperative learning model, primarily designed to enhance students' knowledge levels, higher-order thinking skills, and social skills.

## **Educational Game Method**

Demirel et al. (2003) defined educational games as the use of game format to enable students to learn subjects or gain problem-solving skills. Varışoğlu, et al. (2013) defines educational games as activities that provide physical, spiritual, and psychological development, create a sense of fun and pleasure in learners, and promote positive behaviors and habits. Hamari and Koivisto (2015) refer to fun activities designed for specific purposes as educational games, while Chen and Hsu (2020) prefer a general definition, describing games designed for education and training purposes. According to Çakı (2008), since Educational Games (EG) can address more than one development area, it facilitates students' multi-directional development. As the classroom environment becomes enjoyable, the EG method reduces discipline problems, makes the course and the subject interesting, improves social skills such as sharing responsibility, self-expression, tolerance, respect for different ideas, thoughts, communication, and enables healthy thinking by reducing anxiety levels (Akandere, 2012; Bilen, 2002; Braude & Corey, 2006; Cady, 2005). Considering the stated benefits, it can be said that this method supports students' development in cognitive, affective, psychomotor, and social aspects. In the literature, learning with games includes digital games, video games, serious games, virtual reality games, etc., many of which are implemented. In this research, traditional games performed in real environments were used.

# Cooperative Learning

Cooperative learning is a learning model in which students form small, heterogeneous groups and help each other learn for a common purpose in the classroom and outside the classroom. It aims to develop communication, problem-solving, and critical thinking skills, increase self-confidence, and actively involve students in the learning process (Açıkgöz, 1992). Students working in groups in the classroom contribute to each other's learning. Reading - Writing -Application (RWA) supports students academically and affectively, representing one of the methods and techniques included in the cooperative learning model. RWA aims to develop students' skills such as problem-solving, research, questioning, sharing, and analyzing, kin addition to academic development (Fabian, Topping & Barron, 2018; Gillies, 2006; Hennessy & Evans, 2006; Huang, Huang & Yu, 2011; Kibirige & Lehong,

2016; Rabgay, 2018; Slavin, 1983, 1990, 1992). The RWA method is effective in situations such as students' respect for differences, expressing their ideas, listening, discussing, taking responsibility, solidarity, belonging, helping each other and tolerance, making decisions together, developing their practice skills, creating awareness of the group, developing a positive attitude towards the course, increasing their interest and motivation to learn (Açıkgöz, 1992; Hazne & Berger 2007; Hennessy & Evans, 2006; Huang, et al., 2011; Slavin, 1980, 1987, 1992). From this perspective, it can be concluded that the RWA method is benefical for students, educators, and researchers in various areas. Similarly, the Reading-Writing-Game (RWG) is created by integrating RWA and EG. For this reason, it combines the benefits of the cooperative learning model with the advantages of educational games (Yıldız, 2019).

#### Background

Upon reviewing the literature on Educational Games (EG) (Arıcı, 2017; Aymen-Peker, 2018; Boyce, 2016; Callaghan, et al., 2018; Can, 2017; Eltem, 2018; Espinoza-Morales, 2017; Gürpınar, 2017; Jefferson, 2015; Koka, 2018; Little, 2015; Martin, 2012; Martinez-Hernandez, 2010; Nunes, et al., 2018; Rouse, 2013; Stewart, 2013) and Cooperative Learning (Alghamdi, 2017; Avci, 2018; Barata-Aksoy, 2017; Fabian, et al., 2018; McCall, 2017; Rabgay, 2018; Wyman, 2018), it is evident that numerous studies have been conducted on both methods. However, the predominant focus of research in the literature has been on the impact of the EG and cooperative learning on academic development, with limited attention given to attitude and social skills.

Studies by Aymen-Peker (2018), Çelik (2017), Gürpınar (2017), and Serdaroğlu and Güneş (2020), examining students' attitudes towards the course at the secondary school level, concluded that the methods are effective in cultivating a positive attitude. In contrast, Zheng (2012) found that the EG method is not effective in developing attitude. An investigation by the Yıldız (2017) into

the effect of the EG method on students' attitudes towards school and social skills revealed that the method is more effective than the current curriculum in fostering positive attitudes and increasing social skills. In a comparative study by Yazıcıoğlu and Çavuş-Güngören (2019) on the effects of integrating game activities into the current curriculum, it was found to be effective in developing attitude. In summary, when examining studies on the EG method's effect on attitude and social skills at the secondary school level, it can be concluded that the method is generally effective in developing both attitude and social skills.

Studies on the effect of cooperative learning on attitude, including those by Avcı (2015), Ballıel (2014), and Fabian, Topping, and Barron (2018) suggest that the methods and techniques in the cooperative learning model are effective in improving attitude. Notably, research method and integrating the EG method, one of the methods in the cooperative learning model, found that the combined use two methods is effective in enhancing students' attitudes towards school (Yıldız, et al., 2018) and social skills (Yıldız, et al., 2017).

In contrast to existing the literature, this study aims to compare the effects of the EG, Reading-Writing- Application (RWA), and Reading-Writing-Game (RWG) methods (combining these two methods) on students' attitudes towards the course and school, as well as their developing of social skills.

# Purpose and Problem Statement of the Research

The primary objective of this study was to investigate the effects of the EG, RWG, and RWA methods implemented in teaching 5th-grade Matter and Exchange unit on students' attitudes towards science course, social skills, and attitudes towards school in both central and rural areas. The research problem was formulated as follows: "To what extend do the EG, RWG and RWA methods, when applied in the teaching of the Matter and Exchange unit, contribute to the improvement of students' social skills, attitudes towards the science course, and attitudes towards school?

Furthermore, which among EG, RWG and RWA methods is more effective in enhancing students' attitude in these areas, particularly in both central and rural settings?"

Within the research scope, the study aimed to address the following research questions:

What are the impacts of the EG, RWG and RWA methods, which methods on the enhancement of students' social skills?

Among the EG, RWG, and RWA methods, which methods proves to be more effective in terms of improving students' social skills?

To what extent do the EG, RWG and RWA methods contribute to the development of students' attitudes towards the science course?

Among the EG, RWG, and RWA methods, which methods demonstrates greater effectiveness in developing students' attitudes towards the science course?

What impact do the EG, RWG and RWA methods have on shaping students' attitudes towards school?

Among the EG, RWG, and RWA methods, which method is more effective in developing positive attitudes among students towards school?

By addressing these research questions, the study aimed to provide comprehensive insights into the comparative effectiveness of the EG, RWG, and RWA methods in fostering social skills and positive attitudes among 5<sup>th</sup>- grade students in both central and rural educational settings.

#### Method

# Research Design

A quantitative research model was employed in this study, given that the data could be expressed in quantifiable and numerical terms, allowing for the determination and comparison of students' social skills, attitudes towards science course, and attitudes towards school. The research aimed to scrutinize and compare the effects of the EG, RWG, and RWA methods on the aforementioned variables, leading to the selection of a quasi-experimental design with a pretest-posttest comparison group.

The choice of a quasi-experimental design was deliberate, as it prove to be the most suitable design in situations where random assignment to groups is not feasible or when comprehensive control over all variables is practical (Mcmillan & Schumacher, 2006). This design allows for a structured investigation and comparison of the effects of the educational interventions.

Plans of Quasi -Experimental Design with Pretest-Posttest Comparison Groups

Refer to Figure 1 for an overview of the planned quasi-experimental design with pretest-posttest comparison groups, illustrating the sequential stages of the research process.

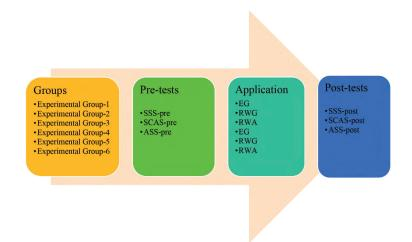


Figure 1. Plan of Quasi-Experimental Design with A Pretest-Posttest Comparison Group

Source: Own source.

The figure outlines the key steps of the research application, which was conducted in two separate regions - central and rural. At the outset of the application, the pretest phase included the administration of the Social Skills Scale (sss-pre), Science Course Attitude Scale (scas-pre), and Attitude Scale towards School (Ass-pre). The EG method was implemented in Experiment Group-1 and Experiment Group-4, the RWG method in Experiment Group-2 and Experiment Group-5, and RWA method in Experiment Group-3 and Experiment Group-6. Following the conclusion of the application, the posttest phase involved the administration of Social Skills Scale (sss-post), Science Course Attitude Scale (scas-post), and Attitude Scale towards School (Ass-post).

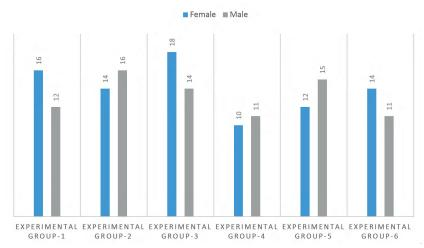
#### Study Group

The study involved 163 fifth- grade students from middle schools in the central and rural areas of Erzurum during the 2019-2020 academic year.

The selection of schools was based on specific criteria, including the presence of at least three different classes at the fifth grade and diverse composition of classes (taking into account factors such as achievement and gender). From the schools meeting these criteria, application schools were randomlt selected.

Both central and rural schools have six branches at the fifth-grade level, organized with a mixed structure considering the students' academic achievements and gender. It's noteworthy that all students attending the central school resided in the city center, while those in the rural school lived in villages near the school. The central school accommodated a total of 90 fifth grade students, and the rural school had 73 fifth grade students.

Experimental groups were determined through a random drawing among the branches within the schools. For a detailed breakdown of the students distribution among the experimental groups, refer to Figure 2.



**Figure 2.** Distribution of Students to Experimental Groups

Source: Own resource.

# **Data Collection Tools**

#### Social Skills Scale

Developed by Kocayörük (2000), the Social Skills Scale is a four-point Likert-type instrument designed to assess the development of students' social skills. To

ensure content validity, the opinions of five field experts were sought, confirming that the scale effectively measures the targeted social skill behaviors. In pilot applications involving 160 students, the scale demonstrated a Cronbach Alpha coefficient of .75. For this study, the reliability coefficient was calculated as .82. The scale has possible score range of 20 to 80.

# Science Course Attitude Scale

Crafted by Geban, et al. (1994), the Science Course Attitude Scale is a five-point Likert type scale comprising 15 items, including 10 positive and 5 negative statements. This scale gauges students' trust in learning science, interest in the subject, utilization of science concepts in comprehending natural phenomena, and their perception of science as a prospective career field. The reliability coefficient, as measured by Cronbach Alpha, was found to be .83 in its original form. For this study, the reliability coefficient was determined to be .80. The scale has a score range of 15 to 75.

#### **Attitude Towards School Scale**

Developed by Coşkun (2004), the Attitude Towards School Scale is a three-point Likert- type instrument designed to assess the attitudes of students aged 11-15 towards school. Comprising 10 items, with an equal split between positive and negative statements, the scale underwent a pilot study involving 243 students, resulting in a Cronbach Alpha reliability coefficient of .74. For the purposes of this study, the reliability coefficient of the scale was determined to be .78. The scale has a scoring range from 10 to 30.

# **Data Analysis**

The normality distribution of the data was examined using central tendency measures, kurtosis-skewness coefficients, the Shapiro-Wilk normality test, and Levene tests. Given that the data exhibited suitability for analysis with parametric tests, the analysis employed dependent groups t-test and one-way ANOVA. Refer to table 1 for the values representing the normality distribution of the data.

Table 1. Normality Values

Region	Test	Group	Kurtosis	Skewness	Minimum	Maximum	Median	Mean	sd	Shapiro-Wilk*
		EG	-1.208	.065	31.00	69.00	50.00	49.86	11.56	.191
	sss-pre	RWG	0652	.168	29.00	69.00	48.00	49.80	10.01	.584
		RWA	802	186	28.00	63.00	46.50	46.47	10.38	.219
		EG	-1.028	114	44.00	76.00	65.00	66.36	12.01	.366
	sss-post	RWG	-1.099	046	46.00	76.00	68.50	67.97	11.29	.251
		RWA	155	739	38.00	75.00	66.50	65.06	11.73	.054
		EG	776	.005	27.00	70.00	47.50	47.57	11.51	.446
	scas-pre	RWG	-1.354	.025	30.00	70.00	50.00	48.80	12.32	.079
Central		RWA	-1.221	.071	30.00	66.00	50.00	47.44	11.13	.075
Cen		EG	211	738	43.00	75.00	64.50	63.18	8.85	.070
	scas-post	RWG	-1.00	476	45.00	75.00	65.50	62.33	8.60	.052
		RWA	-1.116	271	44.00	74.00	61.00	60.16	9.23	.076
		EG	052	673	10.00	25.00	19.50	19.29	4.13	.106
	ass-pre	RWG	272	433	13.00	24.00	19.50	19.63	2.99	.157
		RWA	289	421	12.00	25.00	19.50	19.72	3.43	.248
		EG	782	168	17.00	30.00	24.00	24.89	3.92	.058
	ass-post	RWG	208	678	16.00	27.00	24.00	23.00	3.03	.068
		RWA	742	377	15.00	27.00	22.00	22.06	3.33	.079

	sss-pre	EG	573	499	24.00	66.00	49.00	48.14	12.07	.410
		RWG	710	085	27.00	66.00	46.00	46.78	10.59	.794
		RWA	583	292	34.00	60.00	48.00	47.92	7.44	.314
	sss-post	EG	-1.172	.111	52.00	78.00	66.00	66.38	9.30	.435
		RWG	-1.327	039	52.00	78.00	66.00	68.70	10.22	.079
		RWA	1.022	686	44.00	80.00	67.00	65.12	7.83	.591
	scas-pre	EG	218	619	32.00	60.00	51.00	48.48	7.37	.349
		RWG	766	713	26.00	63.00	50.00	48.93	8.23	.358
Rural		RWA	.176	.605	33.00	69.00	48.00	48.28	8.84	.256
Ru	scas-post	EG	525	427	43.00	79.00	66.00	65.24	9.92	.401
		RWG	918	213	48.00	75.00	64.00	63.81	7.42	.269
		RWA	.424	.544	45.00	81.00	60.00	60.72	8.00	.589
	ass-pre	EG	.577	798	11.00	23.00	19.00	18.33	3.02	.268
		RWG	973	449	11.00	25.00	20.00	19.37	4.20	.098
		RWA	552	003	10.00	28.00	18.00	18.68	4.68	.532
	ass-post	EG	.622	836	18.00	30.00	26.00	26.00	3.26	.082
		RWG	-1.115	449	15.00	30.00	25.00	23.30	4.86	.053
		RWA	-1.083	.014	16.00	29.00	22.00	22.44	3.62	.410
•										

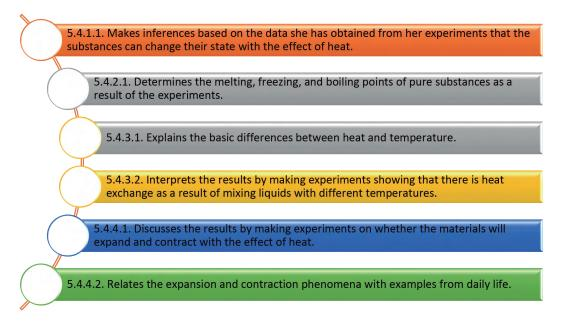
# **Application**

The Matter and Exchange unit comprises six outcomes, and the implementation of the methods aligned with the Ministry of National Education (MEB, 2018) recommendations required 26 lesson hours . The lessons were structured with a distribution of 2+2 lesson hours per week, and the researcher conducted the applications across all

groups. The entire application, including the application of pre-tests and post-tests, was concluded within 30 lesson hours.

The unit encompasses topics such as State Change of Matter, Distinctive Properties of Matter, Heat and Temperature, and Effects of Heat Agents. Throughout the implementation process, the outcomes outlines in Figure 3 were systematically studied.

Figure 3. Matter and Exchange Unit Outcomes (MEB, 2018)



#### Application of The EG Method

In this method, educational games, namely Kutu Kutu Bilgi, Gen-Büz, Alın Yazısı, and Birleşen Harfler, designed by Yıldız (2019), were utilized. The students received detailed information about the process. Considering the students' prior knowledge and gender, mixed playgroups of four ( five students in rural areas) were formed. Efforts were made to ensure diversity within each group by selecting with different characteristics, aiming for equivalence across all groups. For each game, an introduction to the game was provided, rules were explained, a sample game application was provided, rules were explained, a sample game application was demonstrated, and finally the game was assessed. During evaluations, learning deficiencies and mistakes were emphasized, and corrective measures were implemented.

The Kutu Kutu Bilgi game was played for each segment of the unit to impart conceptual understanding. In this game, each group received flashcards of

different colors, with information cards, were placed on the teacher's desks. The students took turns visiting the boxes, read the information cards to the class, and placed them into the corresponding boxes. The evaluation process began when all the cards were placed into the boxes. The teacher, taking cards one by one, read the information aloud, clarifying whether they were correctly placed. The group received 1 plus for each piece of information in the correctly placed and 1 minus for each incorrect placement. The group's overall score was determined by subtracting minus for pluses. At the conclusion of the evaluation, the group with the highest score revisited the boxes, repeating the information for each box. This game was conducted for all sections of the unit. Following the completion of the game, experiments suggested by the Ministry of National Education in the textbook were implemented using gamification.

In addition to Kutu k, the game Gen-Büz was played during the Heat Substances Effects section. A student from the class list was selected as a player, and the desks in the classroom were pushed

back to create ample space in the middle. The player stood in the center, with five players randomly selected players forming a circle around her. Since all students participated in the game, each student joined whenever a friend who was not in the circle was called. The player crouched down and stood up while shouting either "Gen-Gen" or "Büz-Büz". When the surrounding players shouted "Gen-Gen", they provided an example of expansion, and when "Büz-Büz" was shouted, they demonstrated contraction. If a player gave an incorrect example or repeated a previously given the example, they were removed from the game. The student who left the game was then replaced by another player from the class.

For the Alın Yazısı game, a dedicated four lesson hours were assigned. This game served the dual purpose of reinforcing conceptual understanding and identifying and addressing learning deficiencies among students. To facilitate the game, classroom desks were pushed to the back, creating a spacious area in the middle.

The prepared crowns were placed on the students' head, and a concept was discreetly conveyed to the cardholder on each crown without the students' awareness. Randomly wandering around the classroom, students posed questions to their peers to deduce the hidden concept. Each student had the privilege to ask one question, which had to be in form of Yes/No inquiry. Asking direct concept-revealing questions, such as "Am I melting?" or "Am I related to heat?" was strictly prohibited, resulting in the elimination of any student violating this rule. At the game's concluusion, each student ventured a guess at their concealed concept, with those making correct guesses declared as the game's winners.

In the last six lesson hours of the unit, the Birleşen Harfler game was employed to assess and reinforce the acquired concepts. Information envelopes were arranged on the teacher's desk to obscure the scores from view. Within a large box, cubes representing various concepts were thoroughly mixed. Groups took turns approaching the teacher's desk, collectively selecting an envelope. One group member opened the envelope and read its contents aloud for the entire class to hear. The 30 second countdown began immediately after information was read. is started. During this

time, group members endeavored to assemble the concept using cubes. Successfully constructing the concept completely and accurately within 30 seconds earned the group the score indicated on envelope. The primary objective of this game was to evaluate the applications and reinforce the learned concepts.

#### Application of The RWA Method

Students were grouped into sets of four (five students in rural areas), considering variables such as their prior knowledge and gender. Careful considerations was given to assembling diverses characteristics within each group, ensuring equivalence across all groups. A comprehensible explanation of the method was provided to the students. The comprehension of information was deepened through group discussions on the material read.

Following the reading phase, during the writing phase, groups created posters contain information solely derived from memory, without consulting any sources. The researcher evaluated the posters, providing consistent feedback to the groups regarding any learning deficiencies. The experiments recommended in the textbook were executed in the format of reading, writing and practical application, adhering to the principles of the method.

The time allocated for these activities mirrored that of the EG method. Similarly, the total time dedicated to reading studies equated to the time assigned to the Kutu Kutu Bilgi game in the EG method, and the time allocated to writing studies corresponded to the duration of the Alın Yazısı game. During the six lesson hours designated for the implementation phase, groups presented the posters created in the writing phase to the other groups, a timeframe equivalent to that of the Birleşen Harfler game.

#### Application of The RWG Method

This method resulted from the integrated application of the EG and RWA methods. Students were grouped into set of four (two groups of five students in the center and one group of three students in the rural areas), accounting for factors such as their prior knowledge and gender. Similar attention was given to ensuring diversity within each group, while also guaranteeing

equivalence between groups. The students received detailed information about the method, with reading and writing exercises mirroring those of the RWA method. Additionally, experiments were conducted using by gamification, similar to the EG method. In the remaining six lesson hours at the conclusion of the unit, the Birleşen Harfler game, as employed in the EG method, was played.

# Results

The results of the first research question, which aims to determine the effects of the methods on developing students' social skills, are presented below. The analysis results of the dependent samples t-test conducted to assess the effects of the methods on students' social skills are provided in table 2.

**Table 2.** Dependent Samples t-test Analysis Results for Determining the Effect of Methods on Students' Social Skills

Methods	Groups	Measurement	N	М	sd	df	t	p*
EG	Experimental-1	Pre-test	28	49.86	11.56	27	-5.803	.000
		Post-test	28	66.36	12.01	_		
	Experimental-4	Pre-test	21	48.14	12.07	20	-5.416	.000
		Post-test	21	66.38	9.30			
RWG	Experimental-2	Pre-test	30	49.80	10.01	29	-6.204	.000
		Post-test	30	67.97	11.29			
	Experimental-5	Pre-test	27	46.78	10.59	26	-7.783	.000
		Post-test	27	68.70	10.22			
RWA	Experimental-3	Pre-test	32	46.47	10.38	31	-6.986	.000
		Post-test	32	65.06	11.73	_		
	Experimental-6	Pre-test	25	47.92	7.44	24	-9.610	.000
		Post-test	25	65.12	7.83			

\*p<.05

Source: Own source.

The analysis results presented in table 2, reveal that the EG method significantly enhances students' social skills in both central (t(27)=-5.803, p<.05,  $\eta^2$ =.55) and rural (t(20)=-5.416, p<.05,  $\eta^2$ =.59) regions. Eta-squared effect sizes are calculated at .55 in the central and .59 in the rural areas, classifying these values as very large effects according to Cohen (1988). Thus, it can be inferred that the EG method accounts for 55% of the variety in students's social skills in the central region and 59% in the rural areas.

Similarly, the RWG method exhibits statistically significance in improving students' social skills in both central (t(29)=-6.204, p<.05,  $\eta^2$ =.57) and rural (t(26)=-7.783, p<.05,  $\eta^2$ =.70) regions. Etasquared effect sizes are calculated as .57 in the central and .70 in the rural areas, categorized as very large effects by Cohen (1988). Consequently, the RWG method contributes to 57% of the variability in the student's social skills in the central region and 70% in the rural areas.

Furthermore, the RWA method is statistically significant in enhancing students' social skills in both central (t(31)=-6.986, p<.05,  $\eta^2$ =.61) and rural (t(24)=-9.610, p<.05,  $\eta^2$ =.79) regions. Eta-squared effect sizes are calculated as .61 in the central and .79 in the rural, indicating very large effects as per Cohen (1988). Consequently, the RWA method contributes to 57% of the variability in student's social skills in the central region and 70% in the rural areas.

The findings of the second research question, aiming to determine which of the EG, RWG, and RWA methods is more effective in terms of improving students' social skills, are presented below.

Variations exist in the social skill scores of students. The results of one-way ANOVA performed to determine whether these differences are statistically significant are given in table 3.

Table 3. One-Way ANOVA Results of the Data Obtained from SSS

Area	Measurement	Groups	Sum of Squares	df	Mean Square	F	р
	Pre-test	Between Groups	232.703	2	116.351	1.028	.362
		Within Groups	9850.197	87	113.221		
Control		Total	10082.900	89			
Central	Post-test	Between Groups	130.830	2	65.415	.480	.620
		Within Groups	11857.270	87	136.290		
		Total	11988.100	89			
	Pre-test Between Group		18.443	2	9.222	.090	.914
		Within Groups	7053.057	69	102.218		
Dural		Total	7071.500	71			
Rural	Post-test	Between Groups	166.780	2	83.390	1.004	.372
		Within Groups	5733.220	69	83.090		
		Total	5900.000	71			

Source: Own source.

According to the analysis results provided in table 3, there is no statistically significant difference among the students' social skill levels before the application in both the central (F(2,87)=1.028, p>.05) and rural areas (F(2,69)=.090, p>.05). At the end of the application, it was determined that there is no statistically significant difference among the social skills of the students in the central (F(2,87)=.480, p>.05) and rural (F(2,69)=1.004, p>.05).

The findings of the third research question, aiming to determine the effects of the methods in developing students' attitudes towards the science course, are present below. The dependent samples t-test analysis results determine the effects of the methods on students' attitudes towards science courses are provided in table 4.

**Table 4.** Dependent Samples t-test Analysis Results for Determining the Effect of Methods on Students' Attitudes to Science Course

Methods	Groups	Measurement	N	М	sd	df	T	p*
	Experimental-1	Pre-test	28	47.57	11.51	27	5.242	000
		Post-test	28	63.18	8.85	- 27	-5.242	.000
EG	Experimental-4	Pre-test	21	48.48	7.37	20	-5.501	000
		Post-test	21	65.24	9.92	- 20		.000
	Experimental-2	Pre-test	30	48.80	12.32	20	-4.433	000
DUIG		Post-test	30	62.33	8.60	- 29		.000
RWG	Experimental-5	Pre-test	27	48.93	8.23	26	-7.566	000
		Post-test	27	63.81	7.42	- 26		.000
	Experimental-3	Pre-test	32	47.44	11.13	24	4.204	000
		Post-test	32	60.16	9.23	- 31	-4.394	.000
RWA	Experimental-6	Pre-test	25	48.28	8.84	24	-4.935	.000
		Post-test	25	60.72	8.00	- 24		

\*p<.05

Source: Own source.

According to the analysis results presented in table 4, the EG method was found to be statistically significant in improving the students' attitudes towards the science course in both central (t(27)=-5.242, p<.05;  $\eta^2$ =.50) and rural (t(20)=-5.501, p<.05,  $\eta^2$ =.60) regions. Eta-squared effect sizes were calculated as .50 in the central and .60 in the rural, and these values were classified as a very large effect by Cohen (1988). Accordingly, it can be said that the variability observed in students' attitudes toward the science course originates from the EG method at a rate of 50% in the central and 60% in the rural areas.

It was determined that the RWG method is statistically significant in improving students' attitudes toward the science course in both central (t(29)=-4.433, p<.05,  $\eta^2$ =.51) and rural (t(26)=-7.566, p<.05,  $\eta^2$ =.69) regions. Eta-squared effect sizes were calculated as .51 in the central and .69 in the rural, and these values were classified as very large effects by Cohen (1988). Accordingly, it can be said that the variability observed in students' attitudes towards science course is due to the RWG

method at a rate of 51% in the central and 69% in the rural areas.

It was determined that the RWA method is statistically significant in improving students' attitudes toward the science course in both central  $(t(31)=-4.394,\ p<.05,\ \eta^2=.38)$  and rural  $(t(24)=-4.935,\ p<.05,\ \eta^2=.50)$  regions. Eta-squared effect sizes were calculated as .38 in the central and .50 in the rural, and these values were classified as very large effects by Cohen (1988). Accordingly, it can be said that the observed variability in students' attitudes toward the science course originates from the RWA method at a rate of 38% in the central and 50% in the rural areas.

The findings of the fourth research question, aiming to determine which of the EG, RWG, and RWA methods are more effective in developing students' attitudes toward the science course, are given below. There are differences among students' attitudes towards the science course. The results of one-way ANOVA performed to determine whether these differences are statistically significant are presented in table 5.

Table 5. One-Way ANOVA Results of Data Obtained from SCAS

Area	Measurement	Groups	Sum of Squares	Df	Mean Square	F	р
	Pre-test	Between Groups	34.068	2	17.034	.125	.882
		Within Groups	11819.532	87	135.857		
Cambual		Total	11853.600	89			
Central	Post-test	Between Groups	148.163	2	74.081	.934	.397
		Within Groups	6898.993	87	79.299		
		Total	7047.156	89			
	Pre-test	Between Groups	7.908	2	3.954	.058	.944
		Within Groups	4690.092	69	67.972		
Dl		Total	4698.000	71			
Rural	Post-test	Between Groups	303.614	2	151.807	2.192	.119
		Within Groups	4779.664	69	69.270		
		Total	5083.278	71			

According to the analysis results given in table 3, there is no statistically significant difference among the attitudes of students before the application in the central (F(2,87)=.125, p>.05) and in the rural areas (F(2,69)=.058, p>.05). At the end of the application, it was determined that there was no statistically significant difference among the students' attitudes towards science course in the center (F(2,87)=.934, p>.05) and rural (F(2,69)=2.192, p>.05).

The findings of the fifth research question, aiming to determine the effects of the methods in developing students' attitudes towards school are given below. The analysis results of the dependent samples t-test performed to determine the effects of the methods on students' attitudes towards school are presented in table 6.

**Table 6.** Analysis Results of Dependent Samples t-test for Determining the Effect of Methods on Students' School Attitudes

Methods	Groups	Measurement	N	М	sd	df	t	p*
EG	Experimental-1	Pre-test	28	19.29	4.13	27	-6.290	.000
		Post-test	28	24.89	3.92	_		
	Experimental-4	Pre-test	21	18.33	3.02	20	-9.769	.000
		Post-test	21	26.00	3.26			
RWG	Experimental-2	Pre-test	30	19.63	2.99	29	-4.428	.000
		Post-test	30	23.00	3.03			
	Experimental-5	Pre-test	27	19.37	4.20	26	-3.350	.002
		Post-test	27	23.30	4.86	_		
RWA	Experimental-3	Pre-test	32	19.72	3.43	31	-2.812	.008
		Post-test	32	22.06	3.33			
	Experimental-6	Pre-test	25	18.68	4.68	24	-3.557	.002
		Post-test	25	22.44	3.62	_		

According to the analysis results given in table 6, the EG method was found to be statistically significant in improving the students' school attitudes in both central (t(27)=-6.290, p<.05,  $\eta^2$ =.59) and rural (t(20)=-9.769; p<.05;  $\eta^2$ =.83) regions. Eta-squared effect sizes were calculated as .59 in the center and .83 in the rural, and these values are classified as very large effects by Cohen (1988).

Accordingly, it can be said that the variability observed in students' school attitudes is caused by the EG method at a rate of 59% in the center and 83% in the rural areas. It was determined that the RWG method is statistically significant in improving students' school attitudes in both central (t(29)=-4.428, p<.05,  $\eta^2$ =.40) and rural (t(26)=-3.350, p<.05,  $\eta^2$ =.30) regions. Eta-squared effect sizes were calculated as .40 in the center and .30 in the rural, and these values were classified as very large effects by Cohen (1988). Accordingly, it can be said that the variability observed in students'

school attitudes is caused by the RWG method at a rate of 40% in the center and 30% in the rural areas. It was determined that the RWA method is statistically significant in improving students' school attitudes in both central (t(31)=-2.812, p<.05,  $\eta^2$ =.20) and rural (t(24)=-3.557, p<.05,  $\eta^2$ =.34) regions. Eta-squared effect sizes were calculated as .20 in the center and .34 in the rural, and these values were classified as very large effects by Cohen (1988). Accordingly, it can be said that the variability observed in students' school attitudes is caused by the RWA method at a rate of 20% in the center and 34% in the rural areas.

The findings of the sixth research question aiming to determine which of the EG, RWG, and RWA methods is more effective in developing students' attitudes toward school, are given below. The results of one-way ANOVA performed to determine whether these differences are statistically significant are given in table 7.

Table 7. One-Way ANOVA Results of Data Obtained from ASS

Area	Measurement	Groups	Sum of Squares	df	Mean Square	F	р
	Pre-test	Between Groups	3.073	2	1.536	.123	.884
		Within Groups	1083.150	87	12.450		
Cambual		Total	1086.222	89			
Central	Post-test	Between Groups	122.569	2	61.284	5.204	.007*
		Within Groups	1024.554	87	11.776		
		Total	1147.122	89			
	Pre-test	Between Groups	12.075	2	6.037	.358	.701
		Within Groups	1164.536	69	16.877		
Domal		Total	1176.611	71			
Rural	Post-test	Between Groups	154.246	2	77.123	4.673	.012*
		Within Groups	1138.740	69	16.503		
		Total	1292.986	71			

\*p<.05

Source: Own source.

According to the analysis results presented in table 7, there is no statistically significant difference among students' attitudes towards school before the application in the central (F(2,87)=.123,p>.05) and in the rural areas (F(2,69)=.358; p>.05). At the end of application, it was found that there is statistically significant difference among students' attitudes towards school in the central  $(F(2,87)=5.204, p<.05, \eta^2=.107)$  and in the rural areas (F(2,69)=4.673; p<.05,  $\eta^2$ =.119). As a result of Scheffe, one of the multiple comparison tests conducted to determine which groups have a significant difference, it was established that there is a significant difference in favor of the students who were applied the EG method between the students who were applied the EG and RWA methods in both regions. The eta-squared effect size is calculated for the center as .107 and for the rural as .119, and these values are classified as medium effect by Cohen (1988). Accordingly, it can be said that the variability observed in students' attitudes towards school originates from the methods applied in the center with a rate of 10.7% and in the rural areas at 11.9%.

# **Discussion and Conclusion**

At the end of the application, it was determined, first of all, that the EG, RWG, and RWA methods were statistically significant in improving students' social skills in both central and rural regions. The reason for this situation is that students transform social skills into behaviors such as sharing their ideas, helping each other, supporting their friends, obeying the rules, expressing their thoughts freely, making friends, and developing friendship relations while playing games and working in groups. Similarly, studies conducted at the middle school level concluded that the EG method improves students' social skills (Yıldız, et al., 2017) and collaboration skills (Bressler, 2014). Fanetti (2011), working at the undergraduate level, concluded that the EG method is not effective in social skills development, contrary to the results of this research. The contradiction between the results of this research using real environment games and the results of the research samples and games types. It can be said that games played

in a real environment enable students to interact and communicate more with each other than video games, and therefore they are more effective in improving students' social skills.

The results obtained in the researches conducted within the scope of mathematics courses at middle school (Arisoy & Tarim, 2013) and primary school (Koç, 2015) levels, showing that cooperative learning practices improve students' social skills, are similar to the results of this study. In parallel with the results of this research, the integration of the EG method with the group research method, which is one of the methods in the cooperative learning model, is effective in improving students' social skills (Yıldız, et al., 2017). Similar results were obtained in studies using different cooperative learning methods and techniques and in studies using the EG method integrated with these different methods and techniques. Although there are some differences in their implementation, it can be said that this is due to the fact that all cooperative learning methods and techniques are based on the same basic principles (Açıkgöz, 1992; Johnson & Johnson, 2014).

It was determined that there is no statistically significant difference between the social skills of the students who were applied the EG, RWG, and RWA methods. In all methods applied within the scope of the research, it can be said that the methods are equally effective in social skill development since the students' activities of communication, self-expression, sharing, and cooperation are performed intensively in the process.

Secondly, it was found that the EG, RWG, and RWA methods are statistically significant in improving students' attitudes toward the science course. This improvement can be attributed to the stress-free atmosphere created by the EG method and the reduced anxiety resulting from shared responsibility in cooperative learning. Supporting each other's learning, and sharing achievement or failures among group members also contributed to this positive outcome. The results obtained align with prior research indicating the effectiveness of the EG method applied at the middle school level in enhancing students' attitudes toward the course (Aymen-Peker, 2018; Çelik, 2017; Eltem, 2018; Gürpınar, 2017; Nunes, et al., 2018). Conversely,

findings from this study contradict research suggesting that digital games (Zheng, 2012) and video games (Shapiro, 2016) at the middle school and undergraduate levels, respectively, are ineffective in improving students' attitudes. This difference may be attributed to the limited interaction in video and digital games compared to real-world environment games. Similarly, research results indicate that various cooperative learning methods applied at the middle school level are effective in improving students' attitudes toward the science course (Avci, 2015; Topuz, 2014).

In his study, Kılıç (2016) concluded that, contrary to the findings of this study, cooperative learning does not influence students' attitudes toward the science course. The difference in the duration of this research might explain this discrepancy, as this study was conducted over 26 lesson hours, while Kılıç (2016) research lasted only 20 lesson hours. Similar to the results of this research, the combination of the EG method with the group research method, a cooperative learning approach, has proven effective in enhancing students' attitudes toward the science course (Yıldız, et al., 2018). It was determined that there was no statistically significant difference between the attitudes of the students who were exposed to the EG, RWG, and RWA methods concerning the science course. Within the scope of the research, it can be argued that all applied methods are equally effective in cultivating students 'attitudes toward the course, given that students' active participation in the process and learning through hands on experience are at the forefront.

Lastly, it was established that the EG, RWG, and RWA methods are statistically significant in improving students' attitudes toward school. This positive shift in students' attitudes can be attributed to their distance from anxiety and stress, their enthusiastic and willing engagement in the process, and their heightened interest and desire for learning. Regarding students' attitudes toward school, it was determined that there is a statistically significant difference in favor of the students who used the EG method, compared to those who were applied EG and RWA methods, in both central and rural areas. Given that learning in the EG method is more enjoyable than other methods, and

students' desire to play games is higher, their attitudes towards school may have experienced a more substantial increase than with the RWA method.

# Recommendations

The EG, RWG, and RWA methods can be applied to enhance the social skills and attitudes of students with low social skills and negative attitudes toward the course or school. Since the duration of application may influence the effects of the methods on variables, conducting similar applications for extended periods could allow for a more in-depth examination of their effects. The effects of the EG method can be compared with various cooperative learning methods, and the impact of the EG method integrated into different cooperative learning methods can also be assessed. When implementing the educational game method, it is explained at the beginning, and students should be prepared by participating in a sample game. Game rules should be explained at the beginning, and students should be prepared by participating in a sample game. Interim evaluations should be conducted, and concepts should be reiterated to underscore those taught in the game. Feedback should be provided on the reasons for students losing the game, informing them about concepts they may not have learned correctly. Students should be educated on essential elements of cooperative learning, such as positive commitment, collaborative actions in every situation, collective wins or losses, and the process should be monitored to prevent situations that could undermine the spirit of cooperative learning. When preparing students for collaborative work, group names, roles, and transformational group leaders can established to foster group awareness. However, it is crucial to monitor cases where all group members participate in evaluating each other's opinion, and ultimately reaching a joint decision.

# Acknowledgements

I express my sincere gratitude to my dear students who who heartedly participated in this study.

# **Funding**

This study did not receive support from any funding authority.

# Data availability

The datasets generated and analyzed during the current study are not publicly available due to confidentiality issues but are accessible upon reasonable request by researchers.

# Ethical approval

Approval was obtained from the ethics committee of the university to which the author was affiliated, confirming adherence to ethical rules in the study.

# Informed consent

Approved permission to participate in the study was obtained from the parents of the students.

### References

Açıkgöz, K. (1992). Cooperative learning theory research practice. Uğurel.

Akandere, M. (2012). Educational school games. Nobel.

Alghamdi, A. (2017). Impact of jigsaw on the achievement and attitudes of saudi arabian male high school science students (Publicaiton No. 10659846) [Doctoral dissertation, University of Akron]. ProQuest Dissertations Publishing.

Arıcı, B. (2017). Educational games impact on children of Turks living in Germany to learn Turkish success [Unpublished master thesis]. Atatürk University.

Arisoy, B., & Tarim, K. (2013). The effects of cooperative learning on students' academic achievement, retention and social skill levels. Hacettepe University Journal of Education, 28(28-3), 1-14.

Avcı, F. (2015). Effects of instructional curriculum based on cooperative learning related to the unit of 'structure and properties of matter' on cognitive and affective domain variables (Unpublished doctoral dissertation). İstanbul University, Turkey.

Avci, M. (2018). 6<sup>th</sup> grade science course the effect of the cooperative learning model on the student success in the unit of "Systems in Our Body" [Unpublished master thesis] Fırat University.

- Aymen Peker, E. (2018). 5 Evaluation of teaching the unit of 'Let's Travel and Learn About The Living World' for 5<sup>th</sup> grades with classic educational games and educational games supported with technology [Unpublished doctoral dissertation]. Ondokuz Mayıs University.
- Balliel, B. (2014). The effect of webquest supported cooperative learning approach to learning products [Unpublished doctoral dissertation]. Gazi University.
- Barata-Aksoy, Ş. (2017). Human and environment' unite of 7<sup>th</sup> grade science and technology course; cooperative learning models' effects on the student performance (Sample of Elazığ province) [Unpublished master thesis]. Fırat University.
- Bilen, M. (2002). Teaching from plan to application. Anı.
- Boyce, D. A. (2016). The effect of the video game quizlet on the acquisition of science vocabulary for children with learning disabilities (Publicaiton No. 10165260) [Master thesis, Rowan University]. ProQuest Dissertations Publishing.
- Braude, S., & Corey, L. M. (2006). The confidence game. Science and Children, 44(1), 40-44.
- Cady, S. (2005). Elemental food for thought. The Science Teacher, 72(6), 58.
- Callaghan MN, Long JJ, van Es EA, Reich SM, & Rutherford T. (2018). How teachers integrate a math computer game: Professional development use, teaching practices, and student achievement. Journal of Computer Assisted Learning, 34, 10-19. https://doi.org/10.1111/jcal.12209
- Can, S. (2017). The observation of influence of using educational games in the change of substance unit on attiude of students on the course [Unpublished master thesis] Marmara University.
- Chen, H. J. H., & Hsu, H. L. (2020). The impact of a serious game on vocabulary and content learning. Computer Assisted Language Learning, 33(7), 811-832. https://doi.org/10.1080/09588221.2019.1593197
- Coşkun, L. (2004). The Relationship between academic achievement, the social support received, attitude towards school and behavior-adjustment problems in boarding, bussing and "normal" primary school students [Unpublished master thesis]. Hacettepe University.
- Çelik, O. (2017). Practising educational games on 5<sup>th</sup> class students prepared for the 'classfying living-things' unit impression on education manner of conduct and academic succes [Unpublished master thesis] Erzincan University.
- Demirel, Ö., Seferoğlu, S., & Yağcı, E. (2003). Instructional technologies and material development. Pegem A Publishing.

- Ding, M., Li, X., Piccolo, D., & Kulm, G. (2007). Teacher interventions in cooperative learning mathematics classes. The Journal of Educational Research,100, 162-175.https://doi.org/10.3200/JOER.100.3.162-175
- Eltem, Ö. (2018). Using the educational games in teaching structure and properties of the material unit in science [Unpublished master thesis] Eskişehir Osmangazi University.
- Espinoza Morales, C. (2017). Learning electron transport chain process in photosynthesis using video and serious game (Publicaiton No. 10638518) [Doctoral dissertation, Purdue University]. ProQuest Dissertations Publishing.
- Fabian, K., Topping, K. J. & Barron, I. G. (2018). Using mobile technologies for mathematics: effects on student attitudes and achievement. Educational Technology Research and Development, 66, 1119-1139. doi. org/10.1007/s11423-018-9580-3.
- Geban, Ö., Ertepinar, H., Yılmaz, G., Altın, A., & Şahbaz,
  F. (1994). The effect of computer-assisted education on students' science achievement and science interest.
  National Science Education Symposium, 1-2.
- Gillies, R. M. (2006). Teachers' and students' verbal behaviours during cooperative and small-group learning. British Journal of Educational Psychology, 76(2), 271-287.https://doi.org/10.1348/000709905X52337
- Gürpınar, C. (2017). The impact of pedagogical play-assisted teaching applications on learning outputs in science teaching [Unpublished mastrer thesis]. Kırıkkale University.
- Hamari, J., & Koivisto, J. (2015). Why do people use gamification services?. International Journal of Information Management, 35(4), 419-431.https://doi.org/10.1016/j.ijinfom¬gt.2015.04.006
- Hazne, M., & Berger, R. (2007). Cooperative learning, motivational effects, and student characteristics: An experimental study comparing cooperative learning and direct instruction in 12<sup>th</sup> grade physics classes. Learning and Instruction, 17(1), 29-41.https://doi. org/10.1016/j.learninstruc.2006.11.004
- Hennessy, D., & Evans, R. (2006). Small-group learning in the community college classroom. The Community College Enterprise, 12(1), 93-110.
- Hewson, P. W. & Hewson, M. G. (1984). The role of conceptual conflict in conceptual change and the design of science instruction. Kluwer Academic Publishers, 1, 13. https://doi.org/10.1007/BF00051837
- Honey, P., (Eds). (2009). Proceedings from 2009 IDEC Annual Conference: Teaching Millennials: What educators need to know to effect meaningful change. St. Louis, MO.

99

- Huang, T.C., Huang, Y.M. & Yu, F.Y. (2011). Cooperative weblog learning in higher education: Its facilitating effects on social interaction, time lag, and cognitive load. Educational Technology & Society, 14(1), 95-106.
- Jefferson, A. (2015). Cellvival outcomes: The effects of an educational video game on students' understanding and motivation. (Publication No. 3730433) [Doctoral dissertation, Cornell University]. ProQuest Dissertations Publishing.
- Karamustafaoğlu, O., & Kaya, M. (2013). Teaching the subject of 'reflection and mirrors' with educational games: A case of reflective race. Journal of Inquiry Based Activities, 3(2), 41-49.
- Kaya, S., & Elgün, A. (2015). The influence of instructional games in science teaching on primary students' achievement. Kastamonu Education Journal, 23(1), 329-342.
- Kılıç, Y. (2016). The impact of cooperative learning on the elimination of 5<sup>th</sup> grade students' misconceptions owned in unit 'let's solve the puzzle of our body' in science lessons [Unpublished mastrer thesis]. Gazi University.
- Kibirige, I., & Lehong, M. J. (2016). The effect of cooperative learning on grade 12 learners' performance in projectile motions, South Africa. EURASIA Journal of Mathematics, Science & Technology Education, 12(9), 2543-2556. doi: https://doi.org/10.12973/eurasia.2016.1250a
- Kocayörük, A. (2000). The Effect of drama on improving elemantary school students social skills [Unpublished mastrer thesis]. Ankara University.Koç, B. (2015). The effects of cooperative learning on academic achievement, retention and social skills [Unpublished mastrer thesis]. Adnan Menderes University.
- Koka, V. (2018). The effect of computer aided educational games used in social sciences course [Unpublished master thesis]. İnönü University.
- Little, T. W. (2015). Effects of digital game-based learning on student engagement and academic achievement (Publication No. 3721273) [Doctoral dissertation, Lamar University]. ProQuest Dissertations Publishing.
- Martin, M. W. (2012). Serious game design principles: The impact of game design on learning outcomes (Publication No. 3529179) [Doctoral dissertation, Old Dominion University]. ProQuest Dissertations Publishing.
- Martinez-Hernandez, K. (2010). Development and assessment of a chemistry-based computer video game as a learning tool (Publication No. 3453260) [Doctoral dissertation, Purdue University]. ProQuest Dissertations Publishing.

- McCall, M. O. (2017). The effects of individual versus cooperative testing in a flipped classroom on the academic achievement, motivation toward science, and study time for 9<sup>th</sup> grade biology students (Publicaiton No. 10266260) [Doctoral dissertation, University of South Alabama]. ProQuest Dissertations Publishing.
- Mcmillan, J. H., & Schumacher, S. (2006). Research in education: Evidence-Based inquiry. MA: Allyn and Bacon.
- Ministry of National Education (MEB) (2018). Science Course Curriculum (Primary and Secondary School 3<sup>rd</sup>, 4<sup>th</sup>, 5<sup>th</sup>, 6<sup>th</sup>, 7<sup>th</sup> and 8<sup>th</sup> Grades).
- Nunes, P. S., Soares, A. A., & Catarino, P. (2018). Efeitos da construção de um jogo educativo de matemática nas atitudes e aprendizagem alunos: estudo de caso (Effects of the construction of an educational mathematics game on students' attitudes and learning: case study). Revista Iberoamericana sobre Calidad, Eficacia y Cambio en Educación, 16(4), 5-21.https://doi.org/10.15366/reice2018.16.4.001
- Rabgay, T. (2018). The effect of using cooperative learning method on tenth grade students' learning achievement and attitude towards biology. International Journal of Instruction, 11(2), 265-280. https://doi.org/10.12973/iji.2018.11218a.
- Rouse, K. E. (2013). Gamification in science education: The relationship of educational games to motivation and achievement (Publication No. 3569748) [Doctoral dissertation, The University of Southern Mississippi]. ProQuest Dissertations Publishing.
- Serdaroğlu, C., & Güneş, M. H. (2020). Effects on academic achievement and attitude of game based learning in teaching of reproduction, growth and development unit in 6<sup>th</sup> grade plant and animal. Necatibey Faculty of Education Electronic Journal of Science and Mathematics Education, 13(2), 1015-1041.https://doi.org/10.17522/balikesirnef.570616
- Shapiro, M. (2016). Evaluating the efficacy of a chemistry video game (Publication No. 10248588) [Doctoral dissertation, Towson University]. ProQuest Dissertations Publishing.
- Slavin, R.E. (1980). Cooperative learning: Theory research and practice. Englewood Cliffs, NJ Rentice Hall.
- Slavin, R.E. (1983). Cooperative learning. New York: Longman.https://doi.org/10.2307/3324014
- Slavin, R.E. (1987). Cooperative learning in student teams: What research says to the teacher. Washington, D.C.: National Education Association.

- Slavin, R.E. (1990). Cooperative learning: Theory, research, and practice (Vol. 14). Boston: Allyn and Bacon.
- Slavin, R.E. (1992). When and why does cooperative learning increase achievement? Theoretical and Empirical Perspectives. 145-173 in Hertz-Lazarowitz and Miller (Eds.) Interaction in Cooperative Groups, NY: Cambridge University Press.
- Stewart, P. M., Jr. (2013). Learning the rules of the game: The nature of game and classroom supports when using a concept-integrated digital physics game in the middle school science classroom (Publication No. 3559132) [Doctoral dissertation, Columbia University]. ProQuest Dissertations Publishing.
- Topuz, N. (2014). The effect of conceptual change approach and cooperative learning method on the students' science achievement, attitude towards science and the level of ability to associate concepts with daily life [Unpublished master thesis]. Trakya University.
- Tuan, Chin & Sheh (2005). The development of a questionnaire to measure students' motivation towards science learning. International Journal of Science Education, 27(6), 634-659.https://doi.org/10.1080/0950069042000323737
- Varışoğlu, B., Şeref, İ., Gedik, M., & Yılmaz, İ. (2013). Attitude scale towards educational games applied in Turkish lessons: Validity and reliability study. Adıyaman University Journal of Social Sciences Institute, Special Issue of Teaching Turkish, 6(11), 1059-1080.
- Wyman, P. J. (2018). Academic achievement with cooperative learning using homogeneous and heterogeneous groups (Publication No. 10787105) [Doctoral dissertation, Liberty University]. ProQuest Dissertations Publishing.
- Yazıcıoğlu, S., & Çavuş-Güngören, S. (2019). Investigate the effect of game-based activities on middle school students' science learning according to achievement,

- motivation, attitude and gender variables. Necatibey Faculty of Education Electronic Journal of Science and Mathematics Education, 13(1), 389-413.https://doi.org/10.17522/balikesirnef.584673
- Yıldız, E. (2019). Determination the effects of educational game, reading-writing-game and reading-writing-application methods in the elimination of the learning problems in 5<sup>th</sup>, 6<sup>th</sup> and 7<sup>th</sup> grades science course (Unpublished doctoral dissertation). Atatürk University, Turkey.
- Yıldız, E., Şimşek, Ü., & Ağdaş, H. (2017). Effect of educational games integrated cooperative leraning model on students' motivation toward science learning and social skills. *Journal of Kırşehir Education Faculty*, 18(2), 37-54.
- Yıldız, E., Şimşek, Ü., & Ağdaş, H. (2018). The effects of educational game-integrated group research method on academic achievement, attitude towards school, and retention of knowledge in teaching Regulatory System. *Journal of Turkish Science Education*, 15 (3), 91-105.
- Yıldız, E., Şimşek, Ü., & Aras, H. (2016). The effect of the educational game method on academic achievement and motivation towards science learning in teaching of circulatory system. *Mustafa Kemal University Jour*nal of Graduate School of Social Sciences, 13(36), 20-32.
- Yıldız, E., Şimşek, Ü., & Aras, H. (2017). The effect of the educational game method on students' social skills, attitude towards the school, and sciences learning anxiety. *Journal of Necatibey Education Faculty*, 11(1), 381-390.
- Zheng, M. (2012). Fifth graders' flow experience in a digital game-based science learning environment. International Journal of Virtual and Personal Learning Environments (IJVPLE), 5(2), 69-86.https://doi.org/10.4018/ijvple.2014040106